#### CPSC 340: Machine Learning and Data Mining

Regularization


Original version of these slides by Mark Schmidt, with modifications by Mike Gelbart. <sup>1</sup>

# Admin

- Assignment 3
  - Due Friday
- Midterm
  - Feb 14 (a week from today) in class
  - If your surname starts with the letters A-G, room DMP 201
  - If your surname starts with the letters H-Z, room DMP 110 (this room)

#### Last Time: Feature Selection

- Last time we discussed feature selection:
  - Choosing set of "relevant" features.



- Most common approach is search and score:
  Define "score" and "search" for features with best score.
- But it's hard to define the "score" and it's hard to "search".
   So we often use greedy methods like forward selection.
- Methods work ok on "toy" data, but are frustrating on real data...

• Consider a supervised classification task:

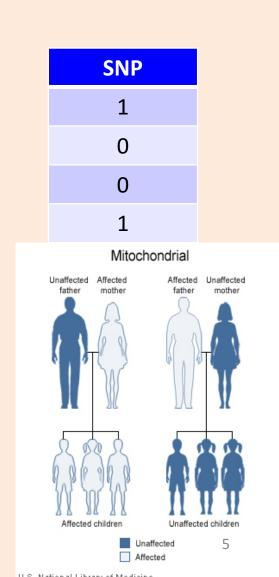
gender	mom	dad	SN
F	1	0	1
Μ	0	1	0
F	0	0	0
F	1	1	1

- Predict whether someone has particular genetic variation (SNP).
  - Location of mutation is in "mitochondrial" DNA.
    - "You almost always have the same value as your mom".

#### • Consider a supervised classification task:

gender	mom	dad
F	1	0
Μ	0	1
F	0	0
F	1	1

- True model:
  - (SNP = mom) with very high probability.
  - (SNP != mom) with some very low probability.
- What are the "relevant" features for this problem?
  - Mom is relevant and {gender, dad} are not relevant.



• What if "mom" feature is repeated?

gender	mom	dad	mom2
F	1	0	1
М	0	1	0
F	0	0	0
F	1	1	1

- Are "mom" and "mom2" relevant?
  - Should we pick them both?
  - Should we pick one because it predicts the other?
- General problem ("dependence", "collinearity" for linear models):
  - If features can be predicted from features, don't know one(s) to pick.

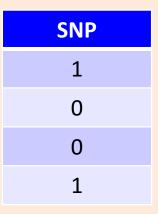
Neither of these is "correct", but not picking either

incorrect.

IS

• What if we add "grandma"?

gender	mom	dad	grandma
F	1	0	1
Μ	0	1	0
F	0	0	0
F	1	1	1



- Is "grandma" relevant?
  - You can predict SNP very accurately from "grandma" alone.
  - But "grandma" is irrelevant if I know "mom".
- General problem (conditional independence):
  - "Relevant" features may be irrelevant given other features.

• What if we don't know "mom"?

gender	grandma	dad	SNP
F	1	0	1
М	0	1	0
F	0	0	0
F	1	1	1

• Now is "grandma" is relevant?

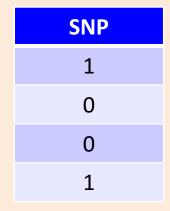
- Without "mom" variable, using "grandma" is the best you can do.

• General problem ("taco Tuesday"):

- Features can be relevant due to missing information.

• What if we don't know "mom" or "grandma"?

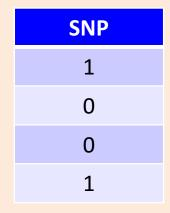
gender	dad
F	0
Μ	1
F	0
F	1



- Now there are no relevant variables, right?
  - But "dad" and "mom" must have some common maternal ancestor.
- General problem (effect size):
  - "Relevant" features may have small effects.

• What if we don't know "mom" or "grandma"?

gender	dad
F	0
Μ	1
F	0
F	1



- Now there are no relevant variables, right?
  - What if "mom" likes "dad" because he has the same SNP as her?
- General problem (confounding):
  - Hidden effects can make "irrelevant" variables "relevant".

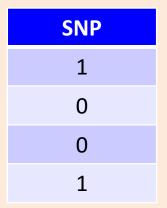
• What if we add "sibling"?

gender	dad	sibling
F	0	1
Μ	1	0
F	0	0
F	1	1

- Sibling is "relevant" for predicting SNP, but it's not the cause.
- General problem (non-causality or reverse causality):
  - A "relevant" feature may not be causal, or may be an effect of label.

• What if don't have "mom" but we have "baby"?

gender	dad	baby
F	0	1
Μ	1	1
F	0	0
F	1	1



- "Baby" is relevant when (gender == F).
  - "Baby" is relevant (though causality is reversed).
  - Is "gender" relevant?
    - If we want to find relevant causal factors, "gender" is not relevant.
    - If we want to predict SNP, "gender" is relevant.
- General problem (context-specific relevance):
  - Adding a feature can make an "irrelevant" feature "relevant".

#### Is this hopeless?

- We often want to do feature selection we so have to try!
- Different methods are affected by problems in different ways.
- These "problems" don't have right answers but have wrong answers:
  - Variable dependence ("mom" and "mom2" have same information).
  - Conditional independence ("grandma" is irrelevant given "mom").
- Today we will help deal with collinearity.
- Friday we will see another powerful feature selection method.

# (pause)

# **Controlling Complexity**

- Usually "true" mapping from x<sub>i</sub> to y<sub>i</sub> is complex.
  - Might need high-degree polynomial.
  - Might need to combine many features, and don't know "relevant" ones.
- But complex models can overfit.
- So what do we do???

- Our main tools:
  - Model averaging: average over multiple models to decrease variance.
  - Regularization: add a penalty on the complexity of the model.

#### L2-Regularization

• Standard regularization strategy is L2-regularization:

$$F(w) = \frac{1}{2} \sum_{j=1}^{n} (w^{T} x_{j} - y_{j})^{2} + \frac{1}{2} \sum_{j=1}^{d} w_{j}^{2} \quad \text{or} \quad f(w) = \frac{1}{2} ||Xw - y||^{2} + \frac{1}{2} ||w||^{2}$$

- Intuition: large slopes w<sub>i</sub> tend to lead to overfitting.
- So we minimize squared error plus penalty on L2-norm of 'w'.
  - This objective balances getting low error vs. having small slopes ' $w_i$ '.
    - "You can increase the training error if it makes 'w' much smaller."
    - Nearly-always reduces overfitting.
  - Regularization parameter  $\lambda > 0$  controls "strength" of regularization.
    - Large  $\lambda$  puts large penalty on slopes.

#### L2-Regularization

• Standard regularization strategy is L2-regularization:

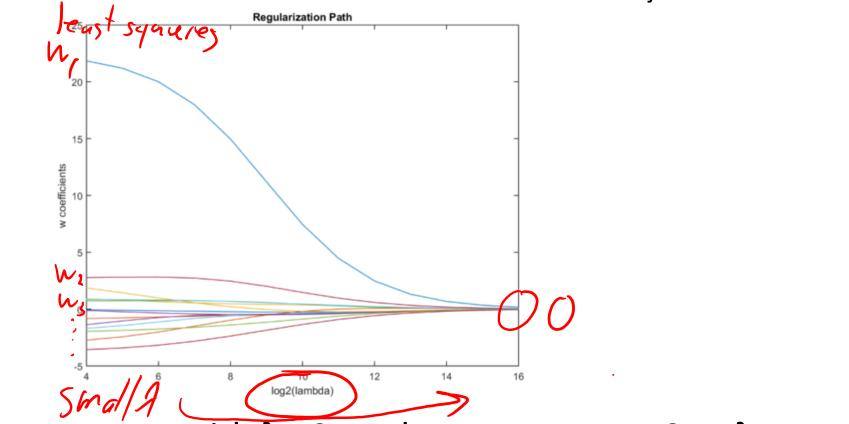
$$F(w) = \frac{1}{2} \sum_{j=1}^{n} (w^{T} x_{j} - y_{j})^{2} + \frac{1}{2} \sum_{j=1}^{d} w_{j}^{2} \quad \text{or} \quad f(w) = \frac{1}{2} ||Xw - y||^{2} + \frac{1}{2} ||w||^{2}$$

- In terms of fundamental trade-off:
  - Regularization increases training error.
  - Regularization decreases approximation error.
- How should you choose  $\lambda$ ?
  - Theory: as 'n' grows  $\lambda$  should be in the range O(1) to (n<sup>1/2</sup>).
  - Practice: optimize validation set or cross-validation error.
    - This almost always decreases the test error.

#### Jupyter notebook demo

#### **Regularization Path**

• Regularization path is a plot of the optimal weights ' $w_i$ ' as ' $\lambda$ ' varies:



• Starts with least squares with  $\lambda = 0$ , and  $w_i$  converge to 0 as  $\lambda$  grows.

## L2-regularization and the normal equations

- When using L2-regularization we can still set  $\nabla$  f(w) to 0 and solve.
- Loss before:  $f(w) = ||Xw y||_2^2$
- Loss after:  $f(w) = ||Xw y||_2^2 + \lambda ||w||_2^2$
- Gradient before:  $\nabla f(w) = X^T X w X^T y$  Gradient after:  $\nabla f(w) = X^T X w X^T y + \lambda w$
- Linear system before:  $X^T X w = X^T y$
- Linear system after:  $(X^T X + \lambda I)w = X^T y$
- But unlike  $X^TX$ , the matrix  $(X^TX + \lambda I)$  is always invertible:
  - Multiply by its inverse for unique solution:  $w = (\chi^{\intercal}\chi + \chi)^{\intercal}(\chi^{\intercal}\chi)$

# Why use L2-Regularization?

- It's a weird thing to do, but we advise "always use regularization".
  - "Almost always decreases test error" should already convince you.

- But here are more reasons:
  - 1. Solution 'w' is unique.
  - 2. X<sup>T</sup>X does not need to be invertible (no collinearity issues).
  - 3. Solution 'w' less sensitive to changes in X or y.
  - 4. Gradient descent converges faster (bigger  $\lambda$  means fewer iterations).
  - 5. Worst case: just set  $\lambda$  small and get the same performance.

# L2 regularization: not just for linear regression!

- We can use L2 (and other) regularization in a bunch of contexts
- Stay tuned for regularization later in the course:
  - Regularized linear classifiers
  - Regularized PCA
  - Regularized recommender systems
  - Regularized neural networks / deep learning
  - An interpretation of regularization in the Bayesian framework
- Overall intuition: training error isn't the goal, so why minimize it
  - Try to change the loss so that it hopefully better reflects test error

## Summary

- "Relevance" is really hard to define.
  - Different methods have different effects on what you find.
- Regularization:
  - Adding a penalty on model complexity.
- L2-regularization: penalty on L2-norm of regression weights 'w'.
  - Almost always improves test error.
  - Simple closed-form unique solution

- Warnings about feature selection:
  - A feature is only "relevant" in the context of available features.
    - Adding/removing features can make features relevant/irrelevant.
  - Confounding factors can make "irrelevant" variables the most "relevant".
  - If features can be predicted from features, you can't know which to pick.
    - Collinearity is a special case of "dependence" (which may be non-linear).
  - A "relevant" feature may have a tiny effect.
  - "Relevance" for prediction does not imply a causal relationship.

<b>Method\Issue</b>	Dependence	Conditional Independence	Tiny effects	Context-Specific Relevance
Association (e.g., measure correlation between features 'j' and 'y')	Ok (takes "mom" and "mom2")	Bad (takes "grandma", "great-grandma", etc.)	Ignores	Bad (misses features that must interact, "gender" irrelevant given "baby")

<b>Method\Issue</b>	Dependence	Conditional Independence	Tiny effects	Context-Specific Relevance
Association (e.g., measure correlation between features 'j' and 'y')	Ok (takes "mom" and "mom2")	Bad (takes "grandma", "great-grandma", etc.)	Ignores	Bad (misses features that must interact, "gender" irrelevant given "baby")
Regression Weight (fit least squares, take biggest  w <sub>j</sub>  )	Bad (can take irrelevant but collinear, can take none of "mom1-3")	Ok (takes "mom" not "grandma", if linear and 'n' large.	lgnores (unless collinear)	Ok (if linear, "gender" relevant give "baby")

<b>Method\Issue</b>	Dependence	Conditional Independence	Tiny effects	Context-Specific Relevance
Association (e.g., measure correlation between features 'j' and 'y')	Ok (takes "mom" and "mom2")	Bad (takes "grandma", "great-grandma", etc.)	Ignores	Bad (misses features that must interact, "gender" irrelevant given "baby")
Regression Weight (fit least squares, take biggest  w <sub>j</sub>  )	Bad (can take irrelevant but collinear, can take none of "mom1-3")	Ok (takes "mom" not "grandma", if linear and 'n' large.	lgnores (unless collinear)	Ok (if linear, "gender" relevant give "baby")
Search and Score w/ Validation Error	Ok (takes at least one of "mom" and "mom2")	Bad (takes "grandma", "great-grandma", etc.)	Allows	Ok ("gender" relevant given "baby")

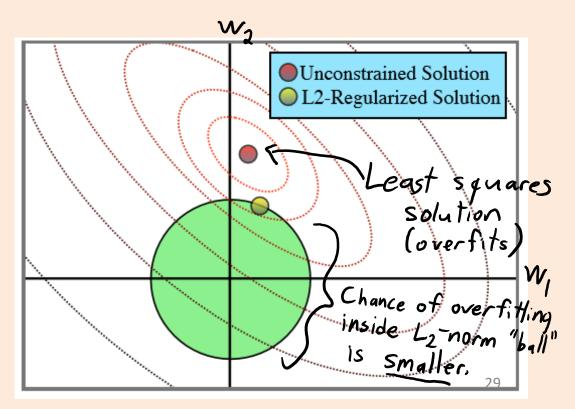
<b>Method\Issue</b>	Dependence	Conditional Independence	Tiny effects	Context-Specific Relevance
Association (e.g., measure correlation between features 'j' and 'y')	Ok (takes "mom" and "mom2")	Bad (takes "grandma", "great-grandma", etc.)	Ignores	Bad (misses features that must interact, "gender" irrelevant given "baby")
Regression Weight (fit least squares, take biggest  w <sub>j</sub>  )	Bad (can take irrelevant but collinear, can take none of "mom1-3")	Ok (takes "mom" not "grandma", if linear and 'n' large.	lgnores (unless collinear)	Ok (if linear, "gender" relevant give "baby")
Search and Score w/ Validation Error	Ok (takes at least one of "mom" and "mom2")	Bad (takes "grandma", "great-grandma", etc.)	Allows (many false positives)	Ok ("gender" relevant given "baby")
Search and Score w/ L0-norm	Ok (takes exactly one of "mom" and "mom2")	Ok (takes "mom" not grandma if linear-ish).	lgnores (even if collinear)	Ok ("gender" relevant given "baby") <sup>28</sup>

#### L2-Regularization

• Standard regularization strategy is L2-regularization:

$$F(w) = \frac{1}{2} \sum_{j=1}^{n} (w^{T} x_{j} - y_{j})^{2} + \frac{1}{2} \sum_{j=1}^{d} w_{j}^{2} \text{ or } f(w) = \frac{1}{2} ||X_{w} - y||^{2} + \frac{1}{2} ||w||^{2}$$

• Equivalent to minimizing squared error but keeping L2-norm small.



#### Alternative to Search and Score: good old p-values

- Hypothesis testing ("constraint-based") approach:
  - Generalization of the "association" approach to feature selection.
  - Performs a sequence of conditional independence tests.

- If they are independent (like "p < .05"), say that 'j' is "irrelevant".</li>
- Common way to do the tests:
  - "Partial" correlation (numerical data).
  - "Conditional" mutual information (discrete data).

#### **Testing-Based Feature Selection**

- Hypothesis testing ("constraint-based") approach:
- Two many possible tests, "greedy" method is for each 'j' do:
  First test if x<sub>ij</sub> Ly;
  If still dependent test x<sub>ij</sub> Ly; Ly; Ly; where 's' has one feature feature features to minimize
  If still dependent test x<sub>ij</sub> Ly; Ly; Ly; where 's' now has two features dependence.
  If still dependent when 's' includes all other features, declare 'j' relevant.
- "Association approach" is the greedy method where you only do the first test (subsequent tests remove a lot of false positives).

## Hypothesis-Based Feature Selection

- Advantages:
  - Deals with conditional independence.
  - Algorithm can explain why it thinks 'j' is irrelevant.
  - Doesn't necessarily need linearity.
- Disadvantages:
  - Deals badly with exact dependence: doesn't select "mom" or "mom2" if both present.
  - Usual warning about testing multiple hypotheses:
    - If you test p < 0.05 more than 20 times, you're going to make errors.
  - Greedy approach may be sub-optimal.
- Neither good nor bad:
  - Allows tiny effects.
  - Says "gender" is irrelevant when you know "baby".
  - This approach is sometimes better for finding relevant factors, not to select features for learning.

# Causality

- None of these approaches address causality or confounding:
  - "Mom" is the only relevant causal factor.
  - "Dad" is really irrelevant.
  - "Grandma" is causal but is irrelevant if we know "mom".

- Other factors can help prediction but aren't causal:
  - "Sibling" is predictive due to confounding of effect of same "mom".
  - "Baby" is predictive due to reverse causality.
  - "Gender" is predictive due to common effect on "baby".

We can sometimes address this using interventional data...'

#### Interventional Data

- The difference between observational and interventional data:
  - If I see that my watch says 4:45, class is almost over (observational).
  - If I set my watch to say 4:45, it doesn't help (interventional).
- The intervention can help discover causal effects:
  - "Watch" is only predictive of "time" in observational setting (so not causal).
- General idea for identifying causal effects:
  - "Force" the variable to take a certain value, then measure the effect.
    - If the dependency remains, there is a causal effect.
    - We "break" connections from reverse causality, common effects, or confounding.


#### **Causality and Dataset Collection**

- This has to do with the way you collect data:
  - You can't "look" for variables taking the value "after the fact".
  - You need to manipulate the value of the variable, then watch for changes.
- This is the basis for randomized control trial in medicine:
  - Randomly assigning pills "forces" value of "treatment" variable.
  - Include a "control" as a value to prevent placebo effect as confounding.
- See also Simpson's Paradox:
  - <u>https://www.youtube.com/watch?v=ebEkn-BiW5k</u>

- We throw darts at a target:
  - Assume we don't always hit the exact center.
  - Assume the darts follow a symmetric pattern around center.



- We throw darts at a target:
  - Assume we don't always hit the exact center.
  - Assume the darts follow a symmetric pattern around center.
- Shrinkage of the darts :
  - 1. Choose some arbitrary location '0'.
  - 2. Measure distances from darts to '0'.



- We throw darts at a target:
  - Assume we don't always hit the exact center.
  - Assume the darts follow a symmetric pattern around center.
- Shrinkage of the darts :
  - 1. Choose some arbitrary location '0'.
  - 2. Measure distances from darts to '0'.
  - 3. Move misses towards '0', by *small* amount proportional to distance from 0.
- If small enough, darts will be closer to center on average.



- We throw darts at a target:
  - Assume we don't always hit the exact center.
  - Assume the darts follow a symmetric pattern around center.
- Shrinkage of the darts :
  - 1. Choose some arbitrary location '0'.
  - 2. Measure distances from darts to '0'.
  - 3. Move misses towards '0', by *small* amount proportional to distance from 0.
- If small enough, darts will be closer to center on average.

Visualization of the related higher-dimensional paradox that the mean of data coming from a Gaussian is not the best estimate of the mean of the Gaussian in 3-dimensions or higher: <u>https://www.naftaliharris.com/blog/steinviz</u>

